



# **EU-TYPE EXAMINATION CERTIFICATE**

Issued by Liftinstituut B.V. identification number Notified Body 0400 commissioned by Decree no. 2018-0000125182

: NL16-400-1002-075-07 Certificate no. Revision no.:

Description of the product Door locking device for automatic horizontal sliding landing

**Trademark** Tecnolama S.A.

Premium Type

Name and address of the

manufacturer

Tecnolama S.A Ctra. Constantí km.3

43204 Reus, Spain

A list of manufacturers is set in chapter 1 of the belonging report

Name and address of the

Tecnolama S.A. certificate holder

Ctra. Constantí km.3 43204 Reus, Spain : Lifts Directive 2014/33/EU

Certificate issued on the following requirements

Certificate based on the

following standard

: Parts of: EN81-1/2:1998+A3:2009, EN 81-20:2020,

EN 81-50:2020

Test laboratory : None

Date and number of the

laboratory report

: None

Date of EU-type examination

Additional document with this certificate

April-July 2016, April 2018, June 2020, September 2021

Report belonging to the EU-type examination certificate

no.: NL16-400-1002-075-07 rev.3

Additional remarks

This revision replaces certificate NL16-400-1002-075-07 rev. 2 of 15-06-2020. See chapter 2 & 5 of the report belonging to this

EU-type examination certificate for additional conditions.

Conclusion The safety component meets the requirements of the Lifts

Directive 2014/33/EU taking into account any additional remarks

mentioned above.

Amsterdam

20-09-2021 Date Valid until 20-09-2026 ing A.J. van Ommen International Business Manager

Certification decision by





# Report EU-type examination

Report belonging to EU-type examination certificate number : NL16-400-1002-075-07

Date of issue of original certificate

: 21-07-2016

Certificate applies to Revision number / date : Safety component 3 / 20-09-2021

Requirements

: Lifts Directive 2014/33/EU Standards: EN 81-1/2:1998+A3:2009

EN 81-20 :2020, EN 81-50 :2020

Project number

: P160163-01, P200154, P210090

## General specifications

Description of the product : Door locking device for automatic

horizontal sliding landing doors

**Trademark** : Tecnolama, S.A.

> Ctra. Constantí km.3 43204 Reus, Spain

Type : Premium

Name and address of the

manufacturer

: Tecnolama, S.A.

Ctra. Constantí km.3 43204 Reus, Spain

ETS. HENRI PEIGNEN, S.A.

3 Rue de la Borne Blanche, 77380 Combs la Ville, France

Tecnidoors S.p.A.

Via M. Ferrari 5 / 7 28012 Cressa (Novara) P. IVA: IT 02184530026, Italy

Enginova Sp. z o.o. ul. Wschodnia 11

99-300 Kutno. Poland

© LIFTINSTITUUT B.V. Reproduction of this report is only allowed in full under the conditions stipulated in regulation 2.0.1 (www.liftinstituut.com)

NL16-400-1002-075-07 rev. 3

Date: 20-09-2021

Page 1 of 11

Template F4-45 version: 21.0





Tecno Doors Pvt. Ltd.

Plot No. L-1

SIPCOT Ind. Park Sriperumbudur Mambakkam & Pondur "A" Village Sriperumbudur Taluk, Kancheepuram Dist.

(Tamil Nadu) 602106, India

Ningbo Arttec Co.Ltd.

Ningbo European Ind.park first seashore road, Hangzhou bay new zone-P.C 315336

Cixi city Zhejiang, China

Changshu Wanyou Co. Ltd.

No. 16, Qingdao Road, Changshu Hi-tech

Industrial Park - 215500 Changshu

China

Test location : Tecnolama, S.A.

Ctra. Constantí km.3 43204 Reus, Spain

Date of examination : May-July 2016, April 2018, June 2020,

September 2021

Examination performed by : W. Visser, M.Issa

#### 2. Description safety component

The door locking device Premium consist of two parts, the locking housing and the locking hook. The door locking device can be used automatic horizontal sliding landing doors, both telescopic (T) and central opening (C).

The locking takes place by a hook mounted on the door panel. The housing is mounted on the door rail. Also is it possible to open the lock by means of a triangular key according to the requirements of the mentioned standards.

The Premium lock can have a reduced locking beak. In that case the locking force is guaranteed by adding 2 counterweight plates at the other end of the beak. (See Annex 1b and 1d ).

The Premium lock and the Premium lock with reduced locking beak can also be supplied with an IP54 safety contact. (See Annex 1f and 1g).

© LIFTINSTITUUT B.V.

NL16-400-1002-075-07 rev. 3

Date: 20-09-2021

Page 2 of 11





Different safety contacts can be used:

### CONTACT #1

Manufacturer	Suns
Contact type	EDC 61 L + DCA F3 / DCA-F3A
Ue / le	230 VAC / 2 A AC or 200 VDC / 1 A DC

### For IPX3

### **CONTACT #2**

Manufacturer	Suns
Contact type	EDC 63 X3 + DCA F3 / DCA-F3B
Ue / le	230 VAC / 1 A AC or 200 VDC / 0.5 A DC

### For the IP54 model:

### **CONTACT #3**

Manufacturer	STEM
Contact type	N520HD + M125 + NC80 control unit
Ue / le	24 VDC / 0.5 A DC

### **CONTACT #4**

Manufacturer	Bernstein
Contact type	TI2-A1Z KS
Ue / le	240 VAC / 3 A AC or 250 VDC / 0,27 A DC

See annex 1 for a general overview of the product

## 3. Examinations and tests

The examination covered a check whether compliance with the Lifts Directive 2014/33/EU is met, based on the harmonized product standards EN81-1/2, EN81-20 and EN81-50. The examination included:

- Examination of the technical file (See annex 2):
- Examination of the representative model in order to establish conformity with the technical file.
- Verification of the required tests which are performed by manufacturer.
- Inspections and tests to check compliance with the requirements.

The tests which are performed are as stated in annex F1 of the EN 81-1/2 and clause 5.2 of EN81-50. These tests have been performed by the manufacturer at their test location in the Tecnolama premises Reus, Spain.

© LIFTINSTITUUT B.V.

NL16-400-1002-075-07 rev. 3

Date: 20-09-2021

Page 3 of 11





Some tests are repeated with Liftinstituut present, in order to validate the correctness of testing and test equipment.

The electrical safety contacts that can be used are also tested at Tecnolama test location or by the specific manufacturer. Test reports are verified by Liftinstituut. Some tests are repeated with Liftinstituut present, in order to validate the correctness of testing and test equipment.

Tecnolama S.A. and the other factories mentioned in chapter 1 of this report have a certificate of the quality assurance system, according Lifts Directive 2014/33/EU, annex VII module H. The scope of this certificate is designing, manufacturing, performing final inspection and tests of locking devices for landing doors. Therefore all mentioned factories can perform the tests mentioned in clause 5.2 of EN 81-50 themselves.

For the 5 year renewal of the certificate, randomly picked tests have been repeated and witnessed remotely by Liftinstituut.

### 4. Results

After the final examination the product and the technical file were found in accordance with the requirements. The functional tests passed without remarks.

The load tests passed without remarks.

## 5. Conditions

On the EU type-exaination certificate the following conditions shall be taken into account:

- The door lock shall be used for horizontal power operated sliding landing doors only.
- Locking distance before making contact must be at least 7 mm
- The maintenance and installation instructions shall be provided with the lift.
- The position of the unlocking triangle shall be according to clause 5.3.9.3.2 of EN81-20.
- The complete landing door lock assembly with the door panels and their mechanical linkage, shall be designed according to corresponding requirements of EN81-20 and tested according 5.2.3.1 of EN81-50. Module H of the manufacturer is securing this.

## 6. Conclusions

Based upon the results of the EU-type examination Liftinstituut B.V. issues an EU-type examination certificate.

© LIFTINSTITUUT B.V. NL16-400-1002-075-07 rev. 3 Date: 20-09-2021
Reproduction of this report is only allowed in full under the conditions stipulated in regulation 2.0.1 (www.liftinstituut.com)

Page 4 of 11
Template F4-45 version: 21.0





The EU-type examination certificate is only valid for products which are in conformity with the same specifications as the type certified product. The certificate is issued based on the requirements that are valid at the date of issue. In case of changes of the product specifications, changes in the requirements or changes in the state of the art the certificate holder shall request Liftinstituut B.V. to reconsider the validity of the certificate.

## CE marking and EU Declaration of conformity

Every safety component that is placed on the market in complete conformity with the examined type must be provided with a CE marking according to article 18 of the Lift directive 2014/33/EU under consideration that conformity with eventually other applicable Directives is proven. Also every safety component must be accompanied by an EU declaration of conformity according to annex II of the Directive in which the name, address and Notified Body identification number of Liftinstituut B.V. must be included as well as the number of the EU-type examination certificate.

An EU type-certified safety component shall be subject to the conformity assessment procedure, before these safety components may be CE-marked and may be placed on the market. This random check can be performed by any of the factories mentioned in chapter 1 of this report. The CE marking on the locking device shall be followed by the identification number of the Notified Body involved in certification of the manufacturers full quality assurance, according to Annex VII, module H.

Prepared by:

Certification decision by:

W. Visser

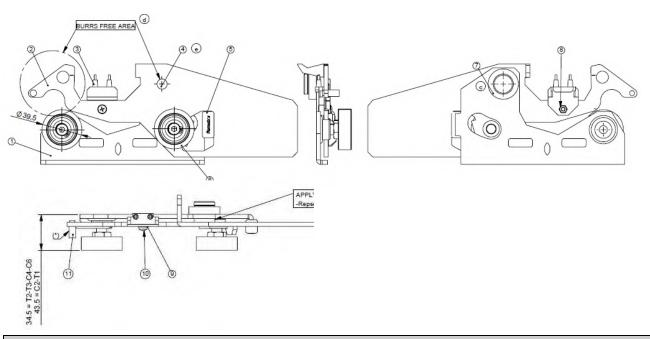
**Product Specialist Certification** 



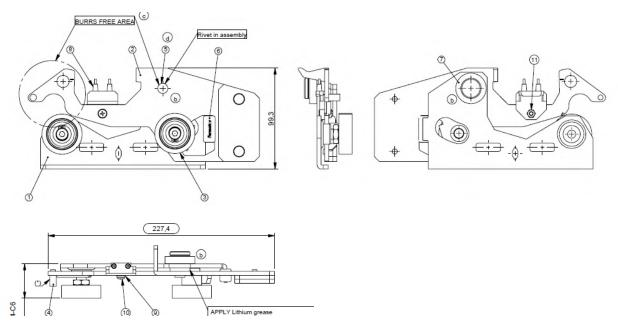


## **Annexes**

### Annex 1a. Premium



## Annex 1b. Premium with reduced locking beak



 $\hbox{@ LIFTINSTITUUT B.V.}\\$ 

NL16-400-1002-075-07 rev. 3

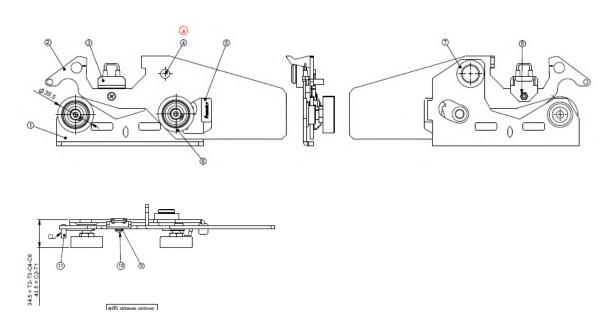
Date: 20-09-2021

Page 6 of 11

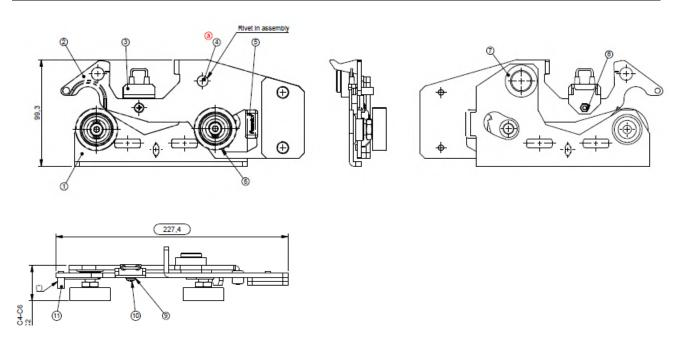




#### Premium IPX3 Annex 1c.



#### Premium IPX3 With reduced locking beak Annex 1d.



© LIFTINSTITUUT B.V.

NL16-400-1002-075-07 rev. 3 Reproduction of this report is only allowed in full under the conditions stipulated in regulation 2.0.1 (www.liftinstituut.com)

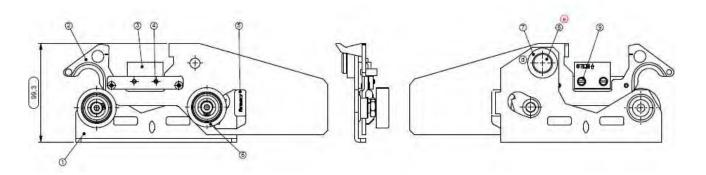
Date: 20-09-2021

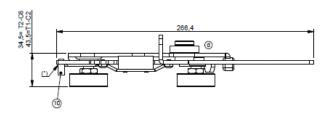
Page 7 of 11 Template F4-45 version: 21.0



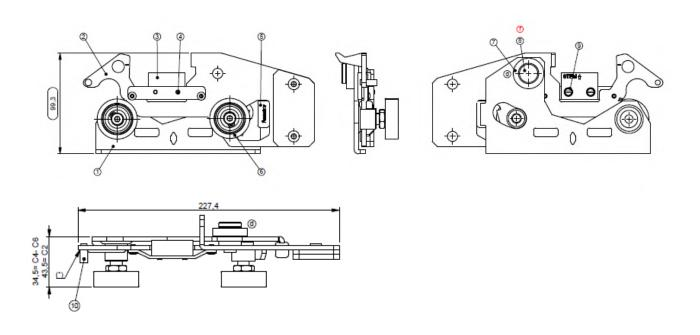


#### Premium IP54 STEM Annex 1e.





#### Annex 1f. Premium with reduced locking beak IP54 STEM



© LIFTINSTITUUT B.V.

NL16-400-1002-075-07 rev. 3 Reproduction of this report is only allowed in full under the conditions stipulated in regulation 2.0.1 (www.liftinstituut.com)

Date: 20-09-2021

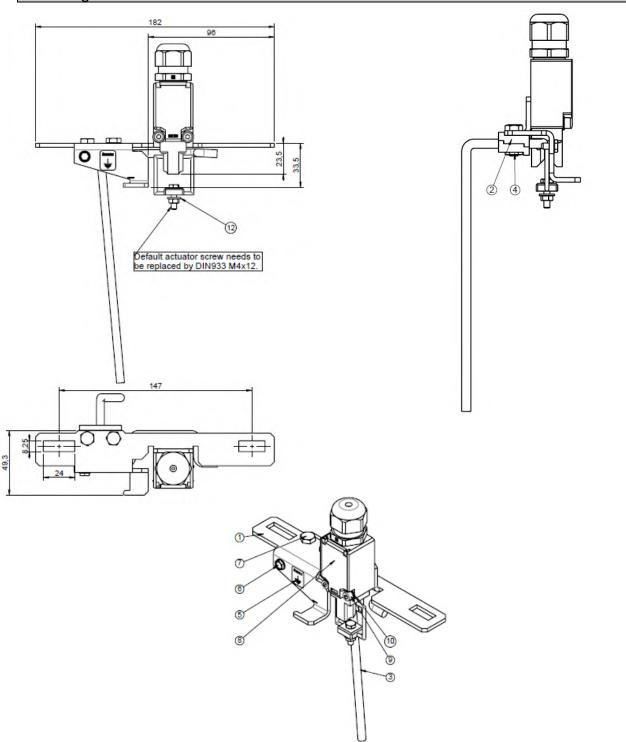
Page 8 of 11

Template F4-45 version: 21.0





### Annex 1g. Premium IP54 Bernstein



© LIFTINSTITUUT B.V.

NL16-400-1002-075-07 rev. 3

Date: 20-09-2021

Reproduction of this report is only allowed in full under the conditions stipulated in regulation 2.0.1 (www.liftinstituut.com)

Page 9 of 11
Template F4-45 version: 21.0





#### Documents of the Technical File which were subject of the Annex 2. examination

Title		document number	date
Manual Premium		MAN-MMPM0000000TC-05.	05-2021
Summary test report		153101	30-07-2015
Sumn	nary test report	162407	16-06-2016
Endur	rance + Dynamic test report	110805	02-03-2011
Static	test report	110701	14-02-2011
Drawi	ng Premium	00.036779.00	06-11-2020
Drawi	ng Premium reduced beak	00.036778.00	03-02-2021
Drawing Premium 54		00.005932.00	12-11-2020
Drawi	ng Premium red. Beak 54	00.029458.00 Rev.d	14-11-2019
Drwaing Preimum Bernstein		00.005990.00	19-06-2019
Drwaing Preimum IPX3		00.038523.00	24-11-2020
Drwaing Preimum IPX3 reduced beak		00.038522.00	24-11-2020
Test r	•	200801	10-12-2019
	nary of tests Premium landing	DOC-FE.PM.RP.202604.EN	24-06-2020
locking device			
Test Report – Mechanical test in		DOC-FE.PM.RP.200801.EN	10-03-2020
	g device Premium		
Test Report 01/11 · Lock Premium		DOC-FE.PM.RP.193605.EN	03-05-2021
	Tecnolama, S.A (Spain)	ES025684-1035	06-09-2020
エ	Tecno Doors Pvt. Ltd. (India)	ES017451-1035	28-07-2021
	Tecnidoors S.p.A. (Italy)	ES079529-1035	06-03-2020
odt.	ETS. HENRI PEIGNEN, S.A.	ES080485-1035	06-04-2020
Annex Module certificates	(France)		
	Enginova Sp. z o.o. (Poland)	ES050719-1035	30-08-2019
ת ס	Ningbo Arttec Co.Ltd.(China)	ES025621-1035	03-07-2019
Ā	Changshu Wanyou Co. Ltd. (China)	ES105759-1035	03-07-2019

#### Reviewed deviations from the standards Annex 3.

EN xx-x par.	Requirement	Accepted design
X.X.X		

© LIFTINSTITUUT B.V.

NL16-400-1002-075-07 rev. 3

Date: 20-09-2021

Page 10 of 11





### Annex 4. Revision of the certificate and its report

Rev.:	Date	Summary of revision
-	21-07-2016	Original
1	10-04-2018	Change in address Manufacturer
2	15-06-2020	Change in design approved based on new test report
3	20-09-2021	Textual changes.
		Adding 2 other tuypes of electrical contacts.
		Adated version of technical file documents.
		Minor modification in design.
		Renewal of certification.